# EE P 595A: Foundations and Applications of TinyML

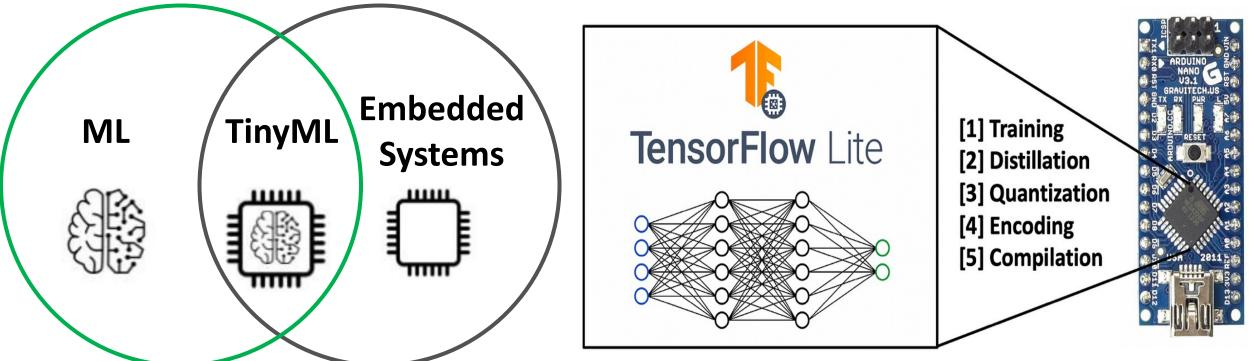
Spring 2023 Dept. of Electrical and Computer Engineering University of Washington

Instructor: Prof. Radha Poovendran (<u>rp3@uw.edu</u>)





• TinyML: Emerging area where ultra large powerful ML models are converted into executables for embedded systems that are battery operated and mostly well beyond the operation capacity of the smart phones (e.g., microcontrollers)



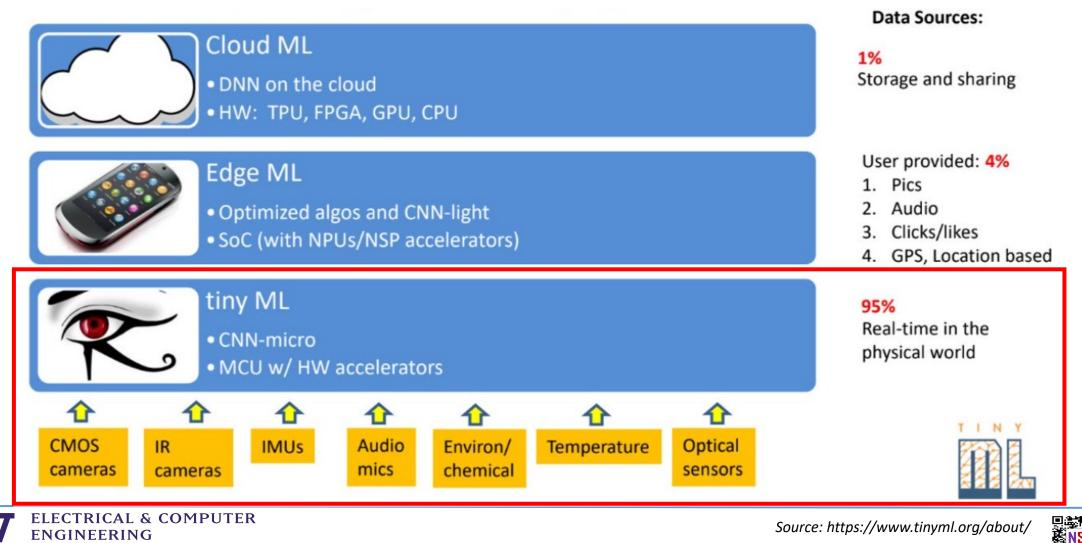
Source: https://towardsdatascience.com/tiny-machine-learning-the-next-ai-revolution-495c26463868





UNIVERSITY of WASHINGTON

• TinyML is real-time processing of time-series data that comes directly from sensors





3

• TinyML has applications in agriculture, health, retail, energy industry, and more...



Plant disease classification with TensorFlow Lite on Android

Source: https://yannicksergeobam.medium.com/plant-diseaseclassification-with-tensorflow-lite-on-android-part-2-c2d47371cea3

#### ELECTRICAL & COMPUTER ENGINEERING UNIVERSITY of WASHINGTON



Solar Scare Mosquito: A solar-operated device that sits on stagnant water to create air bubbles at regular intervals to avoid the breeding of mosquitoes

Source: https://theindexproject.org/award/nominees/6558



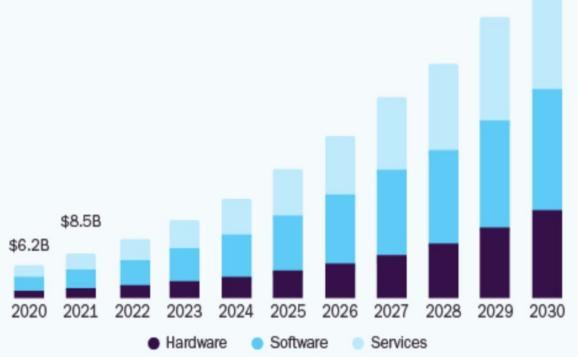
TinyML for keeping an eye on the inventory of goods on the shelf in retail establishments and sending out warnings when it runs low Source: https://www.supermarketnews.com/storedesign-construction/amazon-go-goes-smaller



Trend in ML and IoT (TinyML) market

#### **U.S. Deep Learning Market**

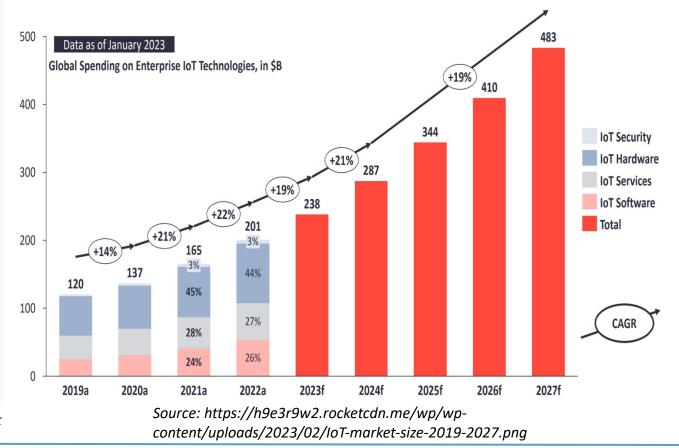




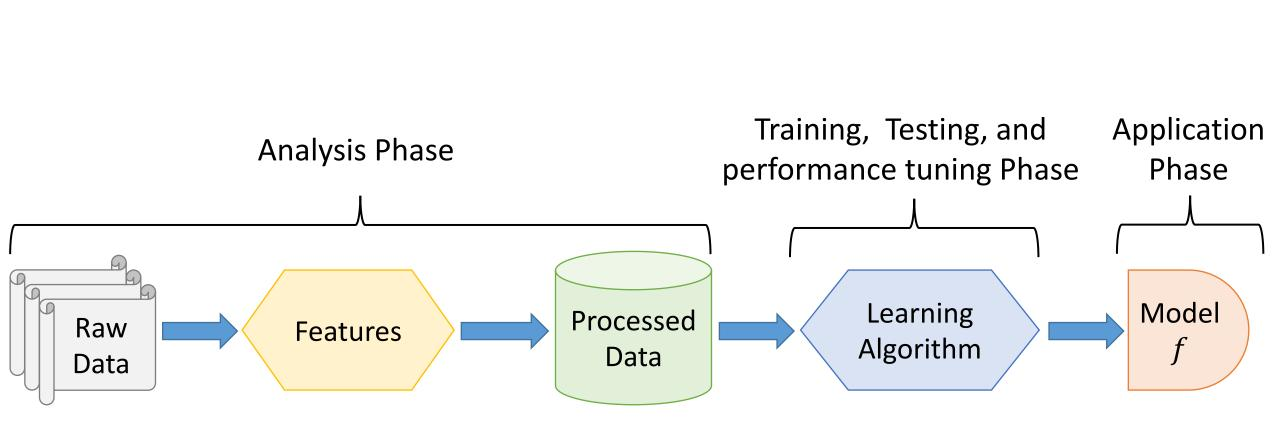
Source: https://www.grandviewresearch.com/industry-analysis/deep-learning-market

#### **ELECTRICAL & COMPUTER ENGINEERING** UNIVERSITY of WASHINGTON

#### Enterprise IoT market 2019–2027



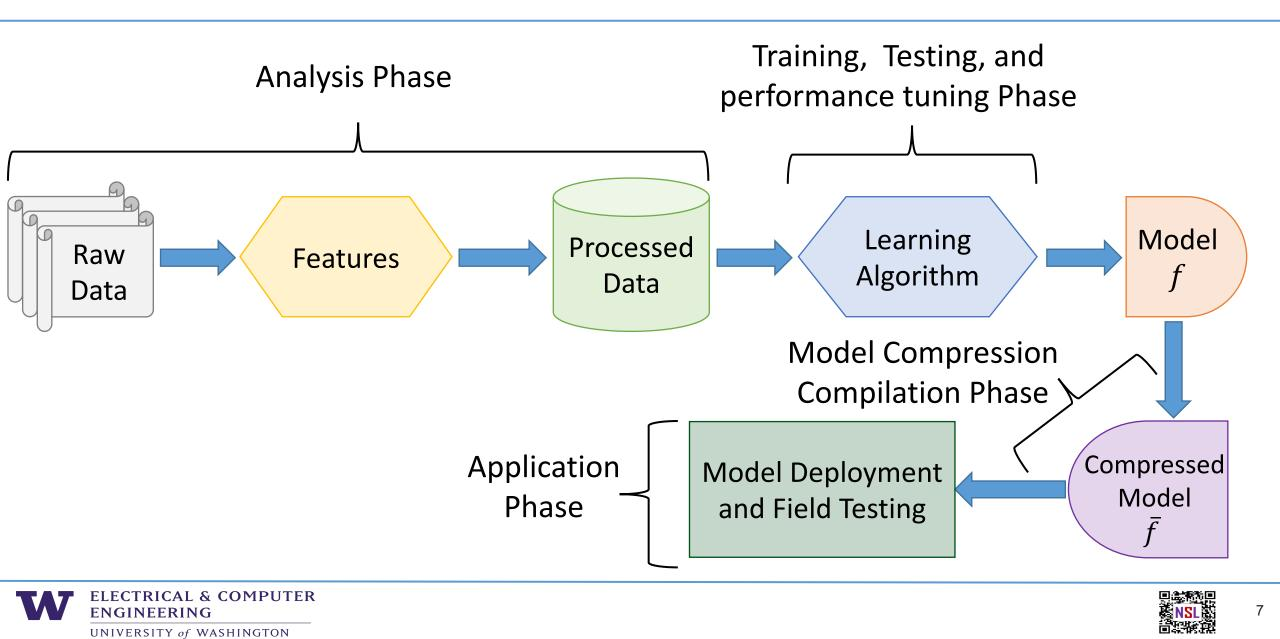
### A Schematic View of ML and Its Phases



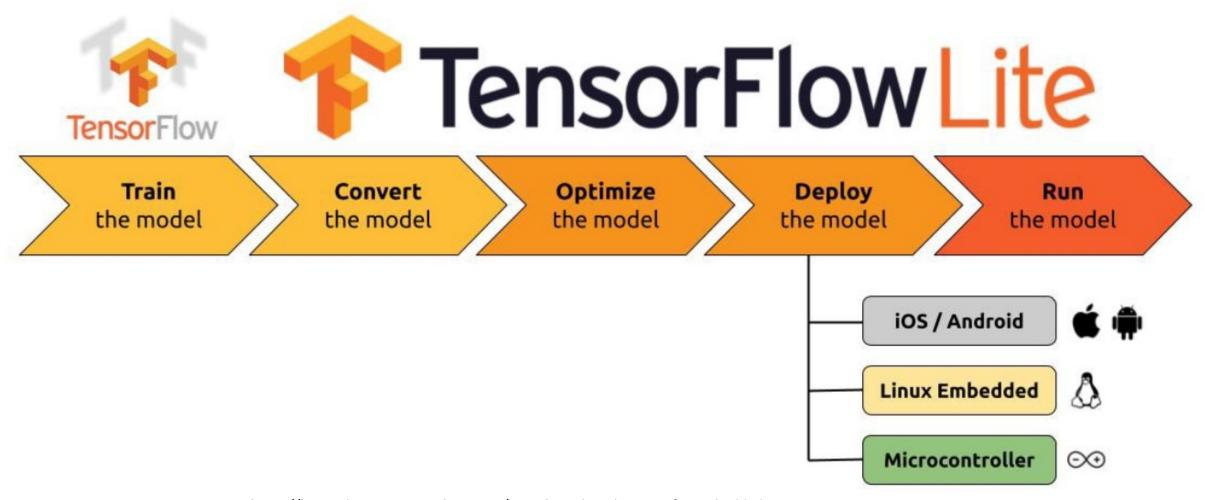




### A Schematic View of TinyML and Its Phases



### TensorFlow (TF) and TFLite Workflow for TinyML



Source: https://leonardocavagnis.medium.com/tinyml-machine-learning-for-embedded-system-part-i-92a34529e899





- One of the first courses to bring ML, embedded systems, and IoT together
- First two weeks of classes will cover Fundamentals of ML/TinyML
- From week 3 week 9, we will study one real-word TinyML application per class. Each
  problem will have a real-world dataset to work on
- From week 3 week 9, first half of each class will focus on the needed background of the real-world application to be studied that week. The second half is on learning to train ML model, deploy TinyML model, and test the performance
- All labs use Python and C for coding, and we will provide needed modules and also work with the students during the labs





- What you will learn:
  - How to deploy TinyML models on power and performance-constraint devices to solve real-word problems
  - How to implement machine learning algorithms such as k-means clustering, regression, classification, and ensemble learning methods
  - How to use Python libraries NumPy, Pandas, Seaborn, and Scikit-learn
  - Using TensorFlow for deep learning and TensorFlow Lite (TFLite) for TinyML
  - Using C language for deploying TinyML on Embedded Systems
  - How to measure the performance of the deployed TinyML models
  - How to efficiently and effectively run TinyML


#### • Course Grade will be based upon homework/projects (45%) and a final project (55%))



#### **Resources:**

- Textbooks:
  - TinyML: Machine Learning with TensorFlow Lite on Arduino and Ultra-Low-Power Microcontrollers 1st Edition by Pete Warden and Daniel Situnayake
  - TinyML Cookbook by Gian Marco Lodice
- Free Online Material:
  - TinyML Foundation: <u>https://www.tinyml.org</u>
  - Cainvas Platform: <u>https://cainvas.ai-tech.systems/gallery/</u>
- Software and Hardware:
  - TensorFlow Lite: <u>https://www.tensorflow.org/lite</u>
  - Tiny Machine Learning Kit Arduino ( $\sim$ \$60)











11

#### • Week 1: Introduction to TinyML

- TinyML Landscape and Related Statistics
- TinyML Applications
- TinyML Challenges
- Introduction to Software and Hardware Used in the Course

### • Week 2: Fundamentals of ML and TinyML

- Background on ML: Curve Fitting, Prediction, Overfitting vs. Underfitting
- Background on Neural Networks: DNNs, CNNs, Dataset Split (Train, Test, and Validation)
- TinyML Lifecycle and Workflow
- Quantization Aware Training (QAT) and Post Training Quantization (PTQ)
- Tiny Deep Learning
- TensorFlow Lite (TFLite) for TinyML





#### Week 3: TinyML for Keyword Spotting

- Background on Keyword Spotting and Streaming Audio
- Challenges and Constraints in Keyword Spotting
- Keyword Spotting Architecture and Data Collection
- Model Training, Evaluation Metrics, and Deployment

### • Week 4: TinyML for Visual Wake Words

- Introduction to Visual Wake Words and Its Challenges
- Visual Wake Words Dataset
- MobileNets
- Transfer Learning for Visual Wake Words
- Model Training, Evaluation Metrics, and Deployment



### Week 5: TinyML for Anomaly Detection

- Background on Anomaly Detection and Signal Processing
- Real and Synthetic Datasets
- Unsupervised Learning (K-Means Clustering and Autoencorders)
- Threshold Choice
- Model Training, Evaluation Metrics, and Deployment

### • Week 6: Robust navigation with TinyCNN

- Background on robust low power autonomous driving and challenges
- Closed loop learning system via Imitation Learning
- TinyML Approach to replace conventional CVA by CNN
- Data collection and modeling
- Model Training, Evaluation Metrics, and Deployment



#### Week 7: TinyML for Predictive Maintenance

- Background on Predictive Maintenance Solutions and Industry Applications
- Sensors, Sensor Data, and Interface
- Accelerometer, Gyroscope, Barometer, and Magnetometer
- TinyML Framework for Predictive Maintenance
- Model Training, Evaluation Metrics, and Deployment

#### Week 8: TinyML for American Sign Language (ASL) Interpretation

- Background on ASL and ASL Interpretation
- Gesture Motion Datasets and Features
- Analyzing Gesture Motion Data using Neural Networks
- TinyML Framework for ASL Interpretation
- Model Training, Evaluation Metrics, and Deployment



### • Week 9: Smart Lock Recognition using TinyML

- Audio classification for deploying sensitive smart lock model
- Data processing on audio data
- Generate, train, and test a TensorFlow model using the SensiML Python SDK
- Compile and flash the model to the edge device and display the inferred classes in the SensiML Open Gateway user interface

### • Week 10: Final Project Presentations

- Each Group has 12 minutes (Suggested presentation 9 minutes; Q&A 3 mins)
- Signup for the presentation order (Same as the project signup)
- Final report due on June 7<sup>th</sup> 11:59pm, 2023



